

L. A.D & Smt. R.P. College for Women, Nagpur NAAC AQAR 2021 - 2022

Criterion 1–Curricular Aspects Key Indicator - 1.4 Feedback System

Metric No 1.4.1 QnM

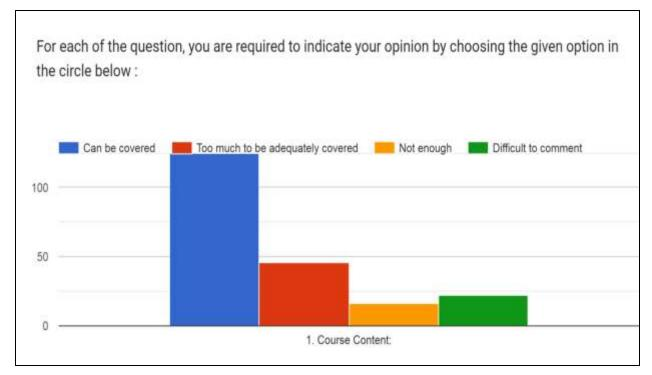
Students, Teacher & Alumni feedback Reports

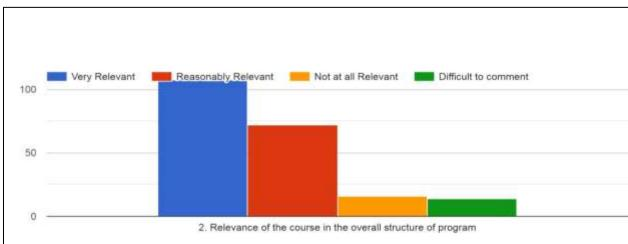
Faculty of Commerce and Management

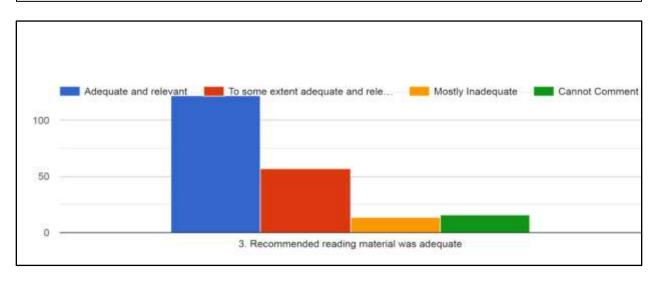
Student Feedback Report 2021-22 (B.Com.)

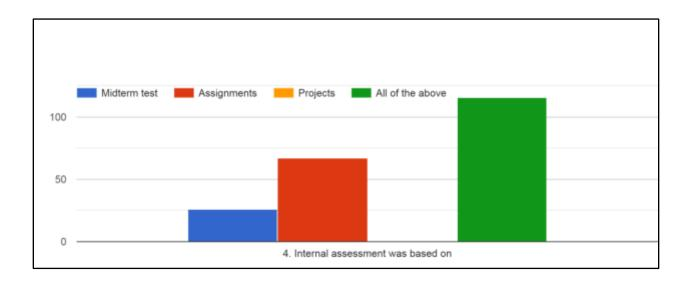
From the faculty of Commerce 209 Students feedback forms were received for the session 2021-22. As per 60 % of students course content can be covered and 22 % students opine it is too much to be adequately covered. Course content was relevant as per 86% of students. Recommended reading material was adequate as per 86% of the students. All the students opined that internal assessment was based on mid-term test, assignments and projects. 87% of students found the course content manageable & easy.

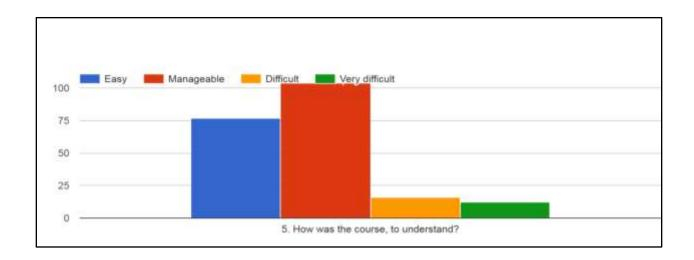
Syllabus of all subjects was completed in time as opined by 90% of the students. Teachers have subject knowledge, was the opinion of 93% of the students. Teachers communicate clearly and inspire felt around 89% students. As per 90% of students teachers were punctual and 91% students opined that teachers come prepared for class. As per 88% of students, teachers encourage for participation and discussion in the class. Teachers use teaching aids, handouts, give suitable references make presentations and conduct seminars was the opinion of around 87% students. 93% students opined that teacher's attitude towards students was friendly and helpful. Teachers were accessible both in the department and online according to around 89% of students. Fair and unbiased evaluation was done by teachers as per 86% students.

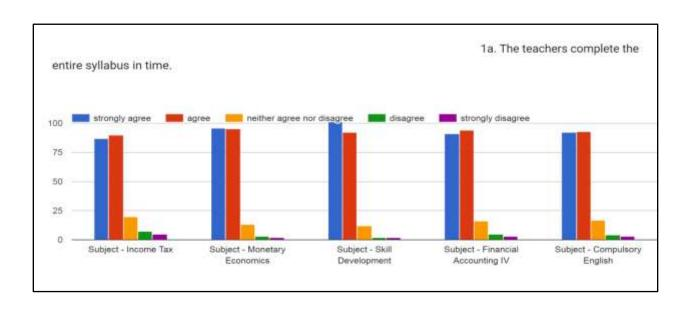


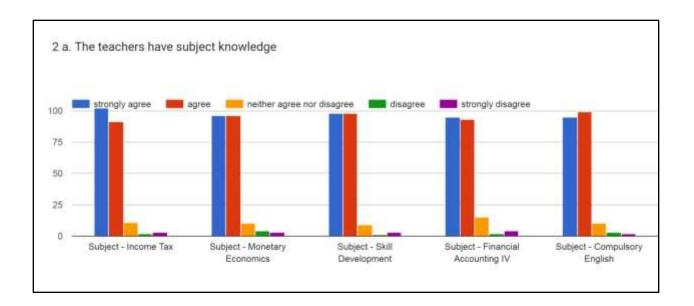


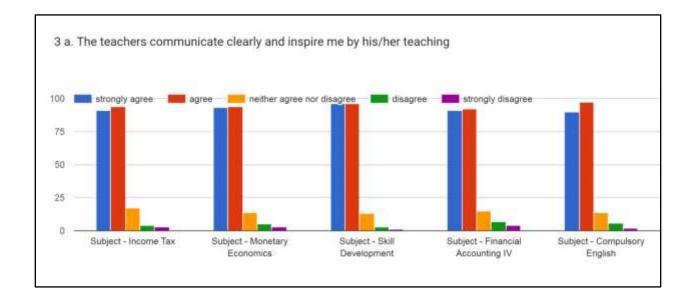


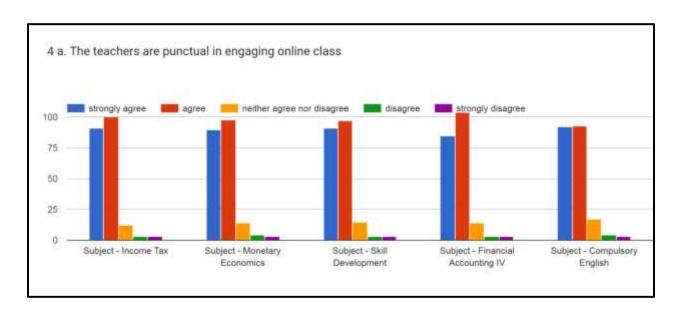


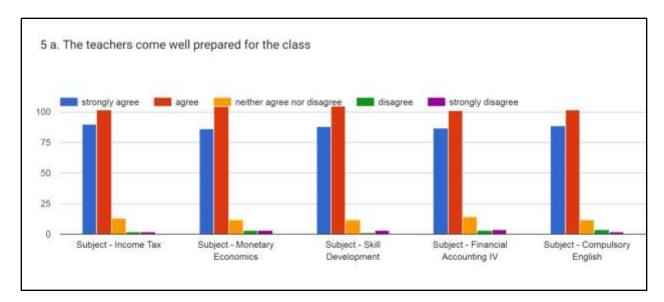


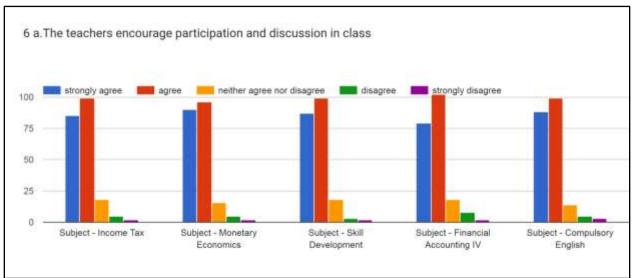


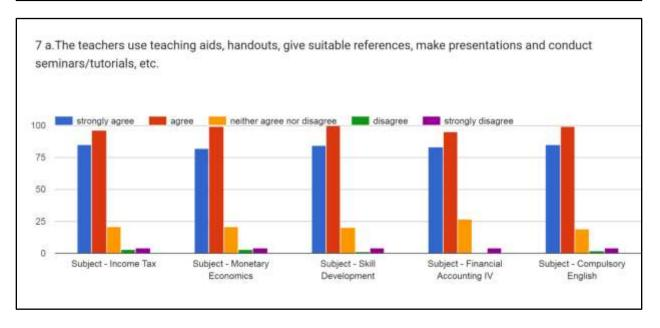


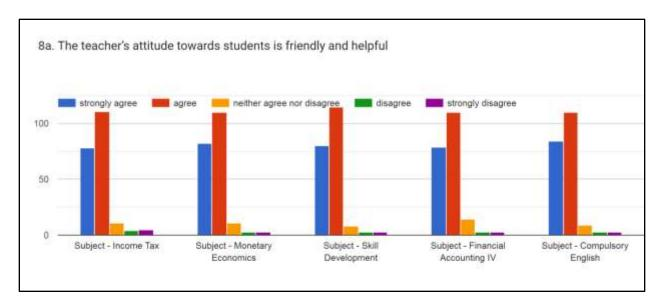


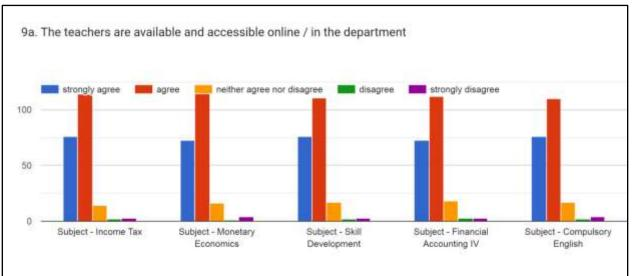


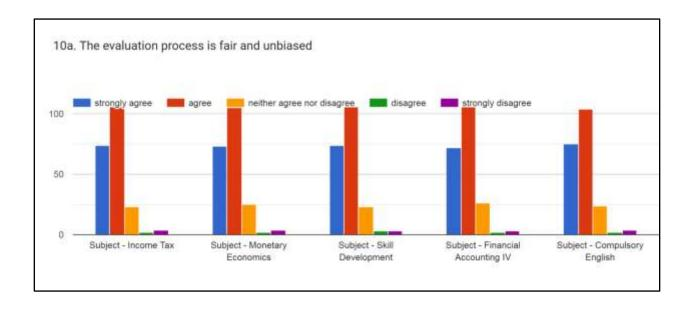












Student Feedback Report 2021-2022

(B. B.A.)


Students filled the feedback form. As per 55 % of students course content can be covered and 20 % students opine it is too much to be adequately covered. Course content was relevant as per 65% of students. Recommended reading material was


Faculty of Commerce and Management


Student Feedback Report 2021-22 (B.Com.)


From the faculty of Commerce 209 Students feedback forms were received for the session 2021-22. As per 60 % of students course content can be covered and 22 % students opine it is too much to be adequately covered. Course content was relevant as per 86% of students. Recommended reading material was adequate as per 86% of the students. All the students opined that internal assessment was based on mid-term test, assignments and projects. 87% of students found the course content manageable & easy.


Syllabus of all subjects was completed in time as opined by 90% of the students. Teachers have subject knowledge, was the opinion of 93% of the students. Teachers communicate clearly and inspire felt around 89% students. As per 90% of students teachers were punctual and 91% students opined that teachers come prepared for class. As per 88% of students, teachers encourage for participation and discussion in the class. Teachers use teaching aids, handouts, give suitable references make presentations and conduct seminars was the opinion of around 87% students. 93% students opined that teacher's attitude towards students was friendly and helpful. Teachers were accessible both in the department and online according to around 89% of students. Fair and unbiased evaluation was done by teachers as per 86% students.




























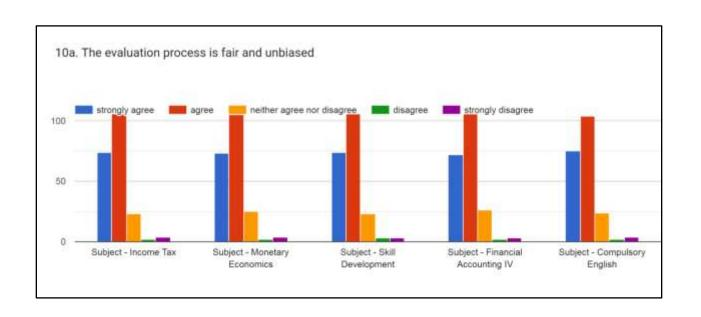










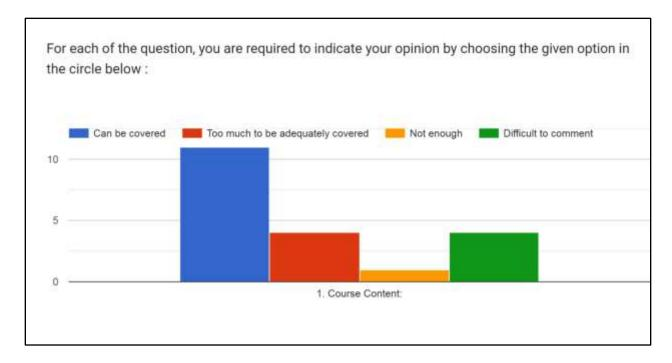


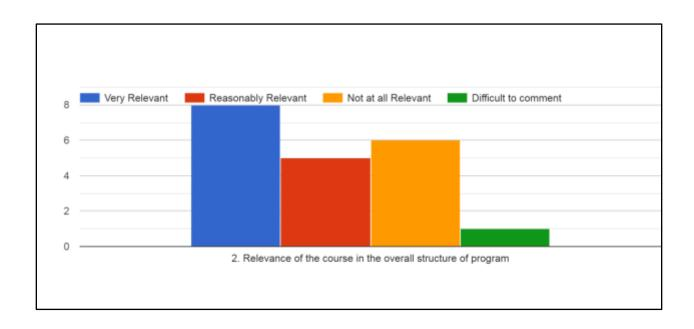
Student Feedback Report 2021-2022

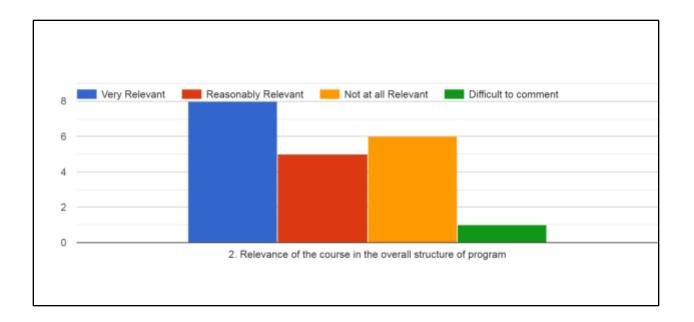
(B. B.A.)

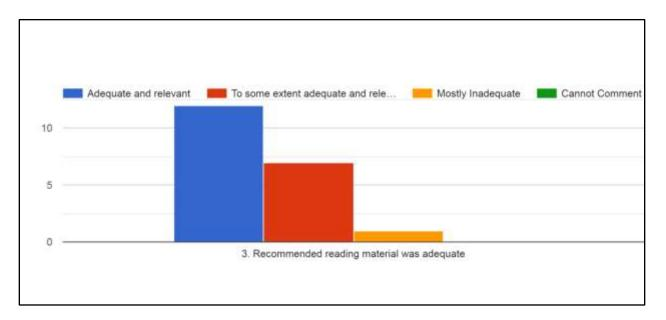
Students filled the feedback form. As per 55 % of students course content can be covered and 20 % students opine it is too much to be adequately coveradequate as per 95% students. Internal assessment was based on midterm test, assignments and projects as per all the students. 80% of students found the course content manageable & easy.

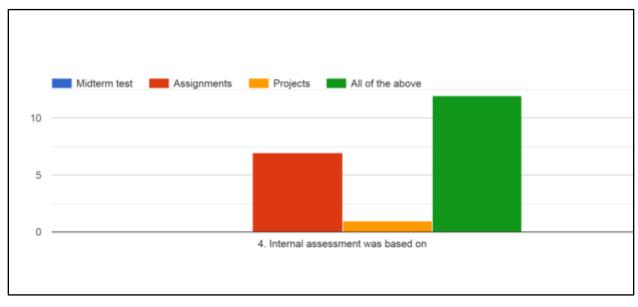
Syllabus of all subjects was completed in time as opined by 90% of the students. Teachers have subject knowledge was the opinion by 92% of the students. Teachers communicate clearly and inspire was the opinion of around 92% students. Teachers were punctual as per 85% students and 74% students felt that teachers come prepared for class. As per 95% of students, Teachers encourage for participation and discussion in class. Teachers use teaching aids, handouts, give suitable references make presentations and conduct seminars was the opinion of around 94% students. 92% students opine that teacher's attitude towards students was friendly and helpful. Teachers were accessible in the department and online too according to around 96% of students. Fair and unbiased evaluation was done by teachers as per 80% students.

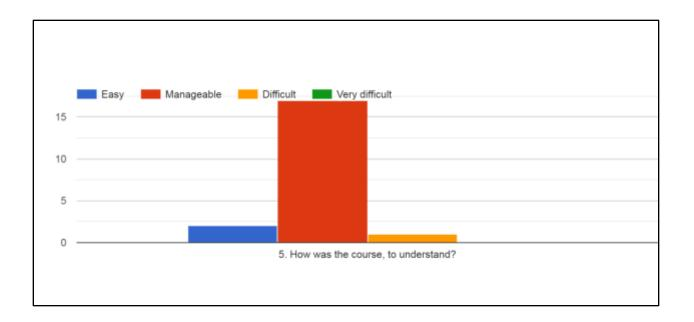


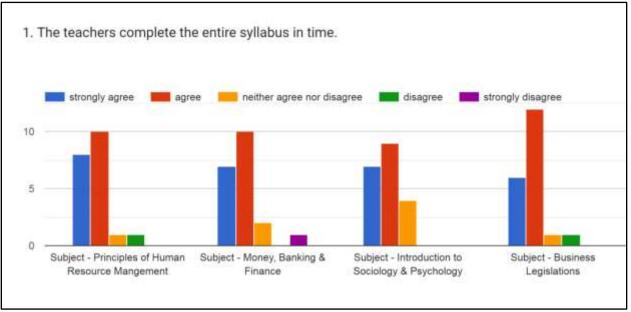


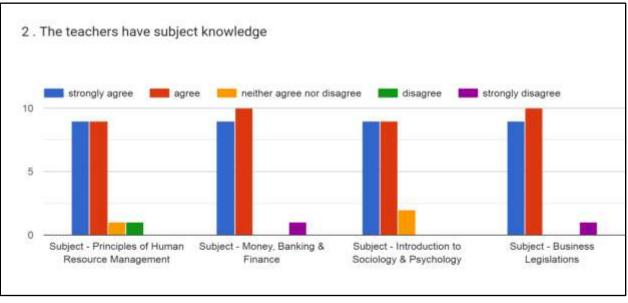


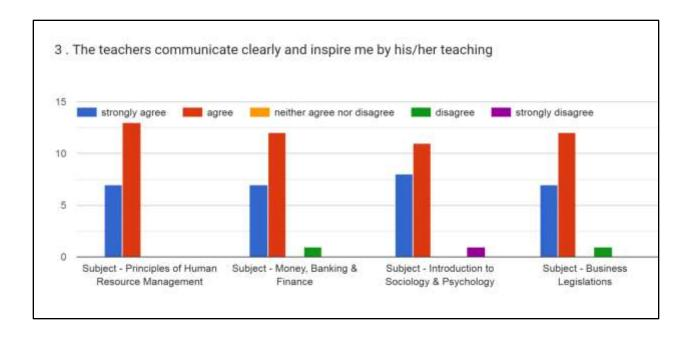


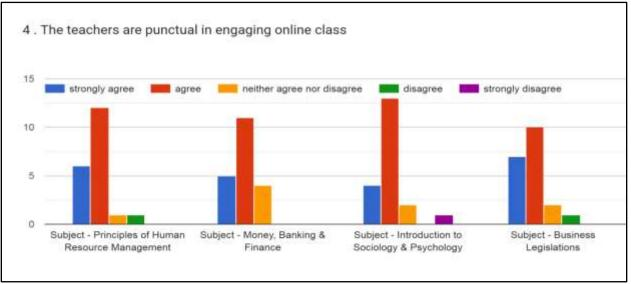


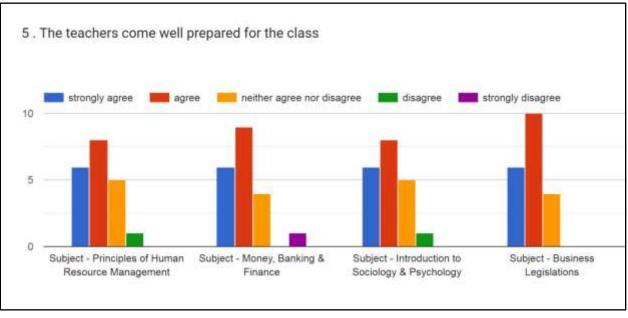


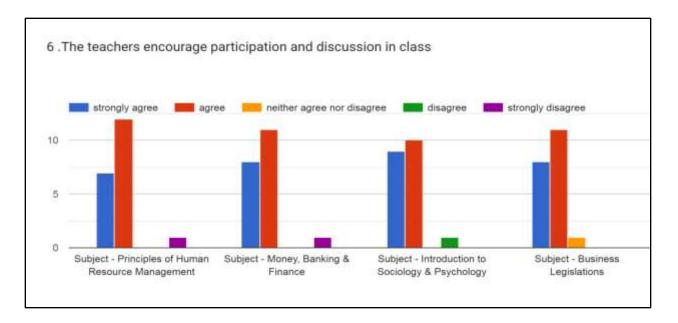


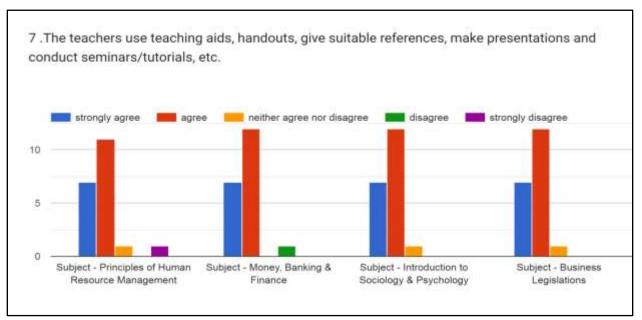


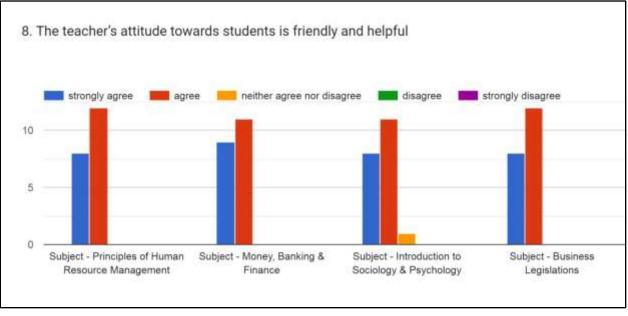


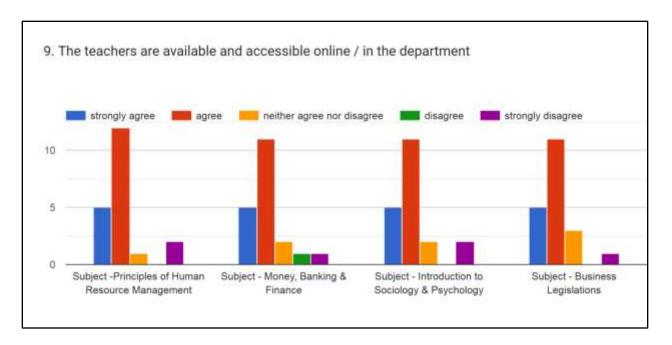


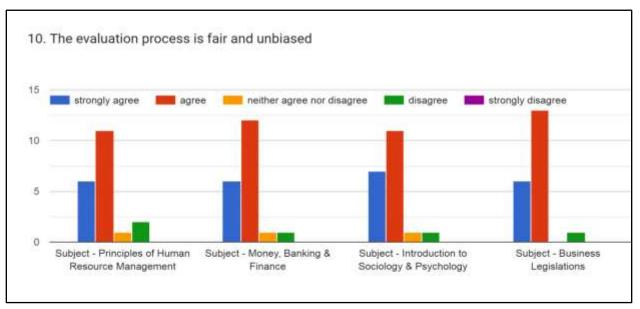








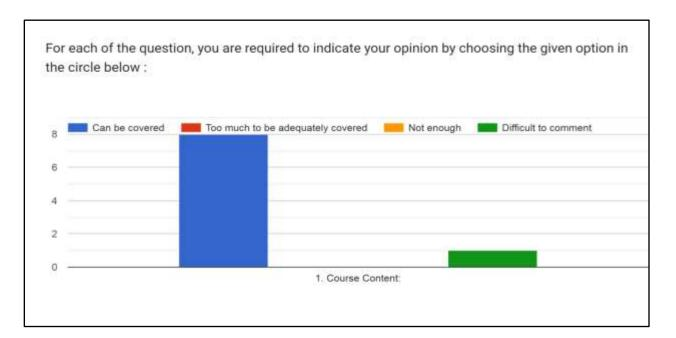


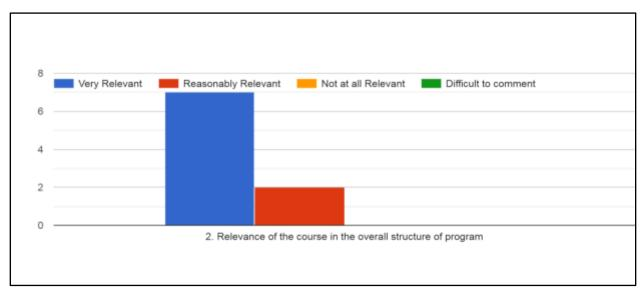


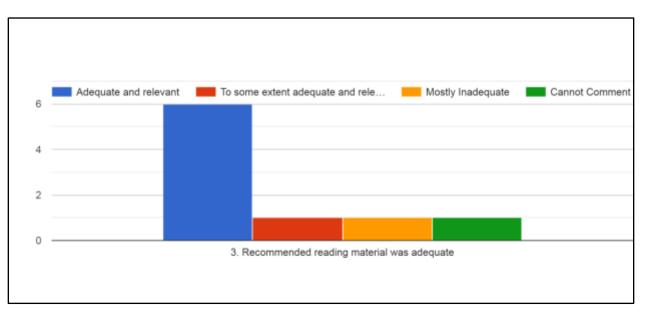
Student Feedback Report 2021-2022 (B.C.C.A)

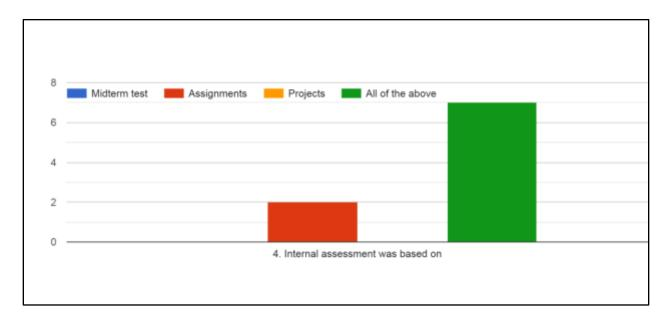
In student feedback analysis 2021-22, from the Course B.C.C.A., total 9 Students filled the feedback form. As per 89 % of students course content could be covered easily. Course content was relevant as per 78% of students and 22% of students find it reasonably relevant. Recommended reading material was adequate as per 67% students. Internal assessment was based on midterm test, assignments and projects as per 78% of students. 89% of students found the course content manageable & easy.

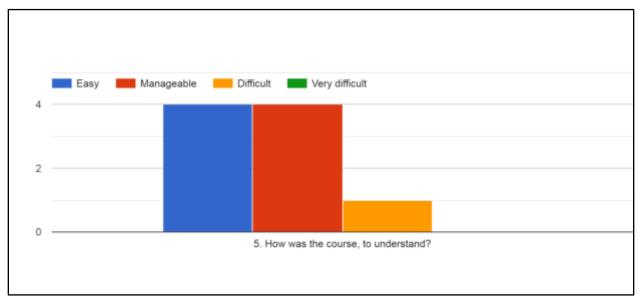
Syllabus of all subjects was completed in time as opined by 96% of the students. Teachers have subject knowledge was the opinion by 100% of the students. Teachers communicate clearly and inspire felt around 100% students. Teachers were punctual as per 78% students and they come prepared for class was the opinion of 100% students. As per 78 % of students, teachers encourage for participation and discussion in class. Teachers use teaching aids, handouts, give suitable references make presentations and conduct seminars was the opinion of around 88% students. 96% students opine that teacher's attitude towards students was friendly and helpful. Teachers were accessible both in the department and online according to around 87% of students. Fair and unbiased evaluation was done by teachers as per 100% students.

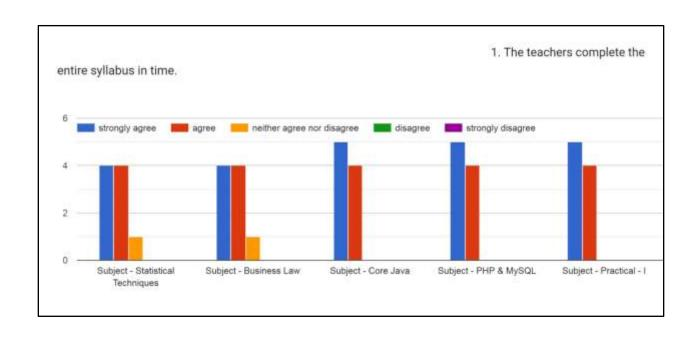


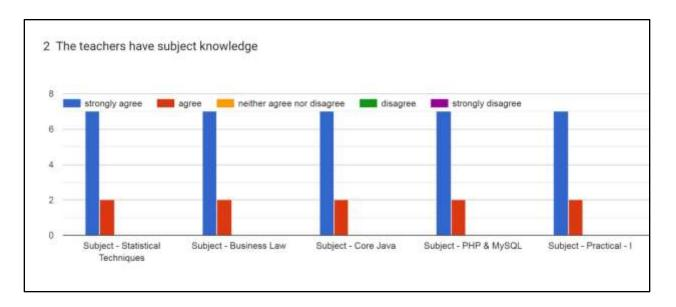


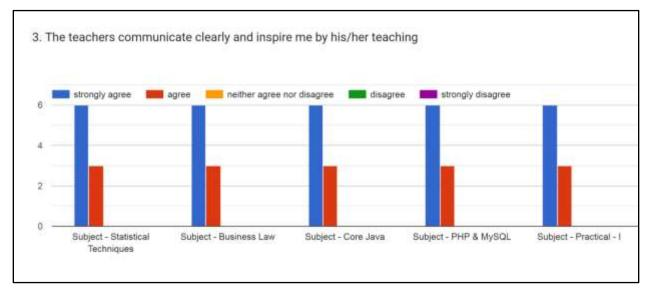


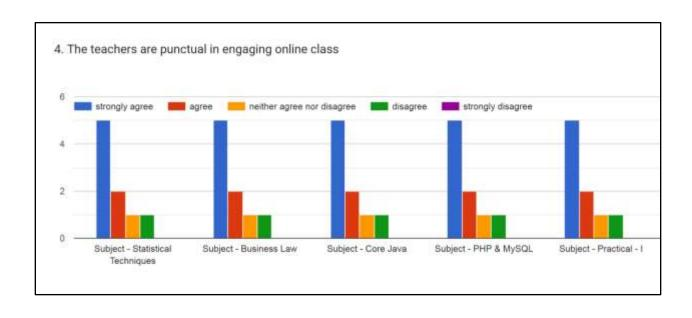


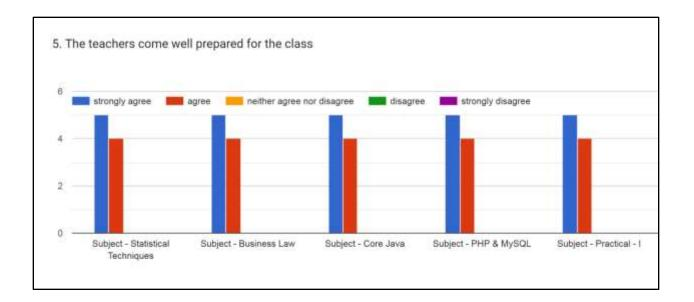


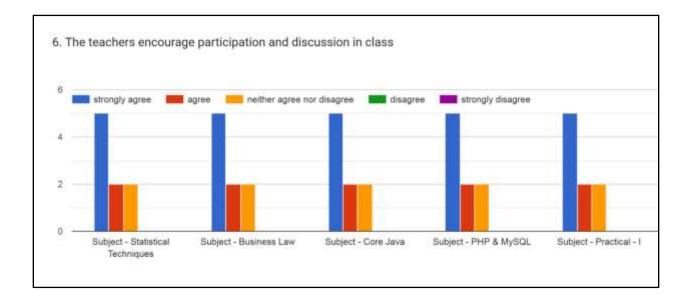


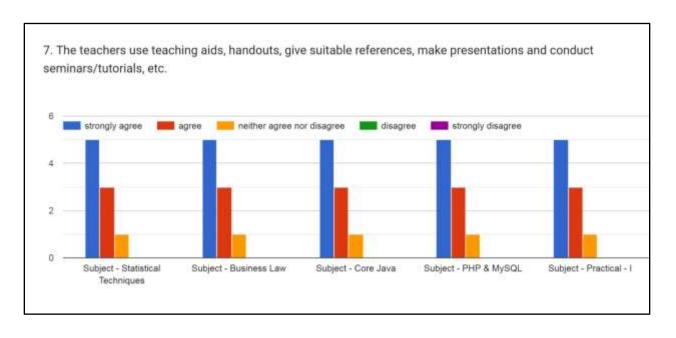


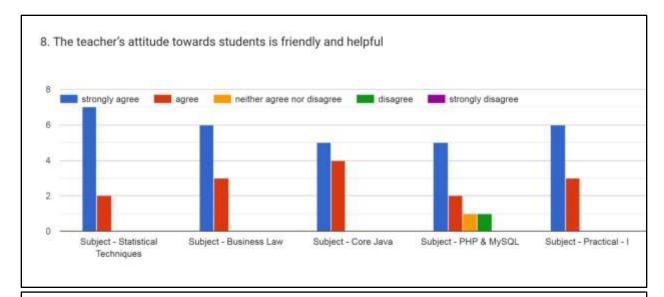


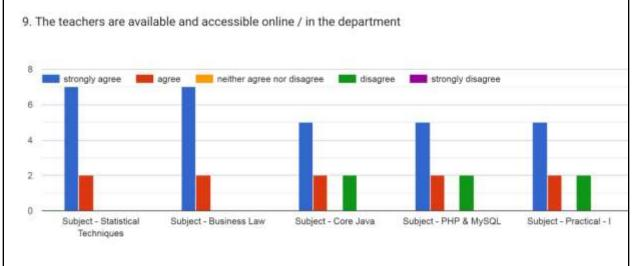


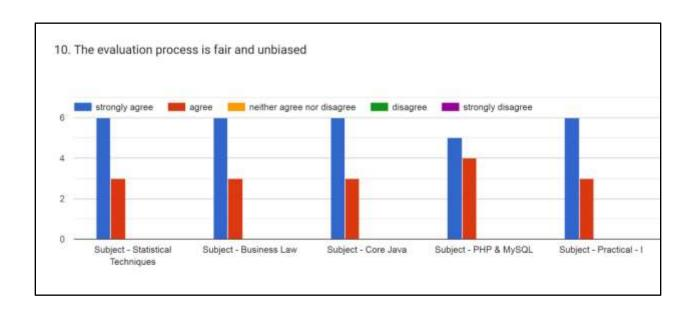








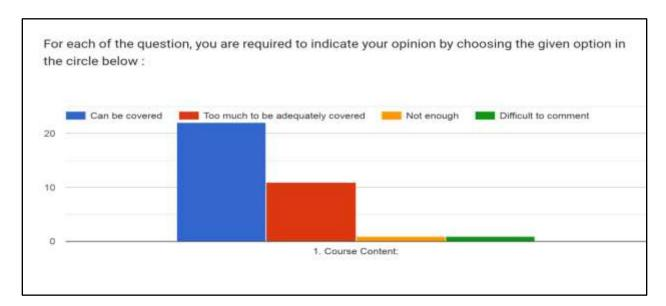


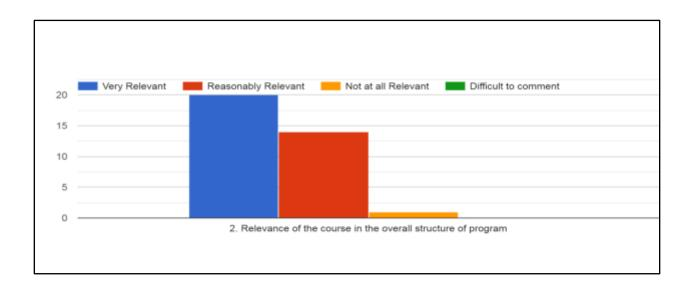


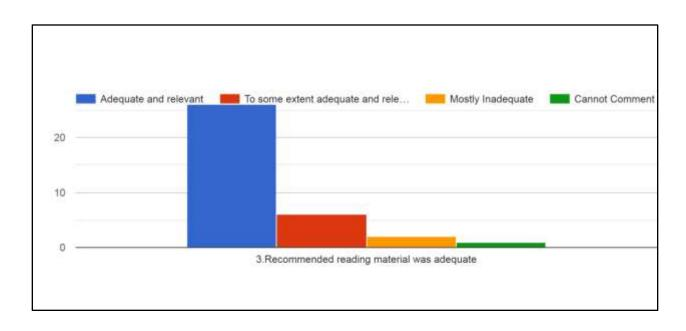
Student Feedback Report 2021-2022

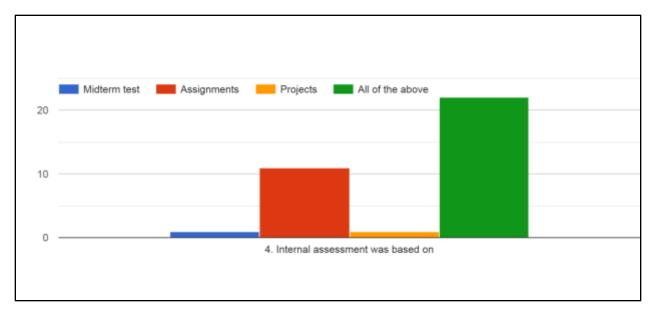
(M.Com.)

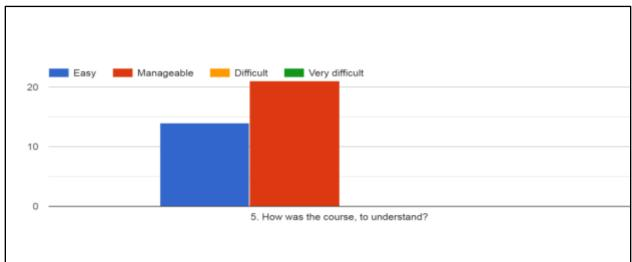
In the student feedback analysis 2021-22, from the Course M.Com., total 35 Students filled the feedback form. As per 63 % of students course content can be covered and 31 % students opine it is too much to be adequately covered. Course content was relevant as per 97% of students. Recommended reading material was adequate as per 91% students. Internal assessment was based on midterm test, assignments and projects as per all the students. 60% of students find the course content manageable and 40% of students find the course content easy. Syllabus of all subjects was completed in time as opined by 99% of the students. Teachers have subject knowledge was the opinion by 99% of the students. Teachers communicate clearly and inspire felt around 95% students. Teachers were punctual said by 94% students and come prepared for class was the opinion of around 96% students. As per 99% of students, teachers encourage for participation and discussion in class. Teachers use teaching aids, handouts, give suitable references make presentations and conduct seminars was the opinion of around 97% students. 92% students opine that teacher's attitude towards students was friendly and helpful. Teachers were accessible in the department and online too according to around 96% of students. Fair and unbiased evaluation was done by teachers as per 93% students.

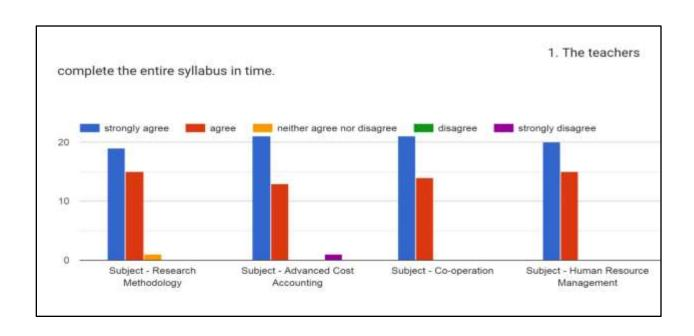


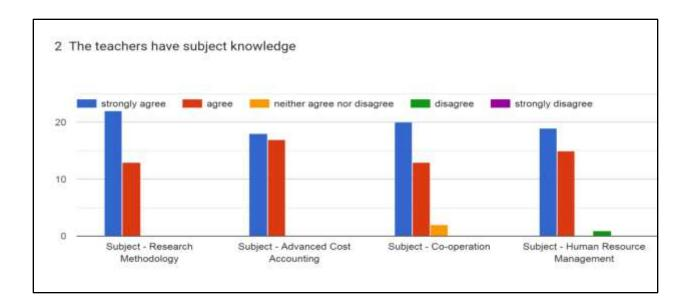


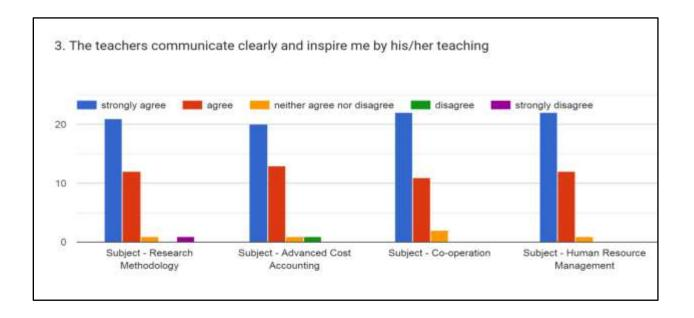


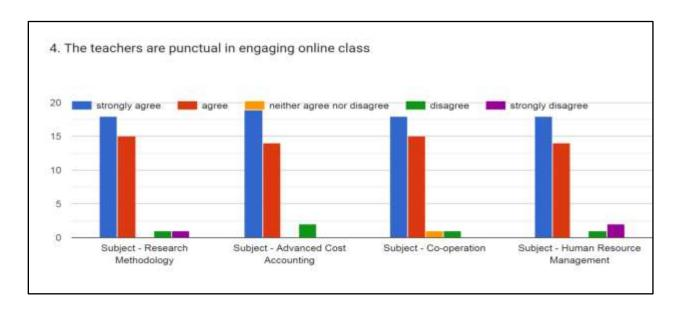


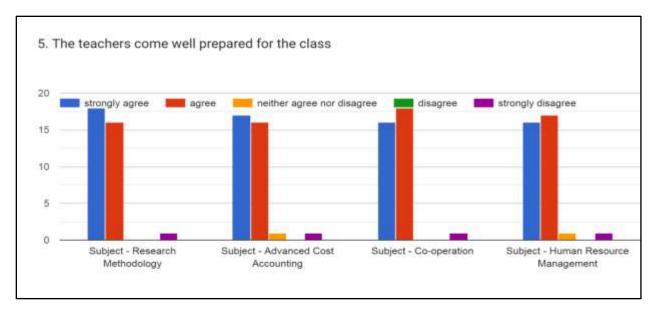


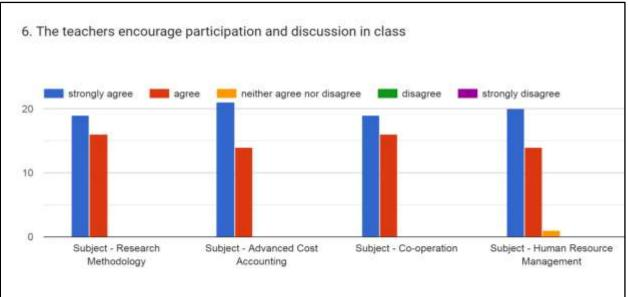


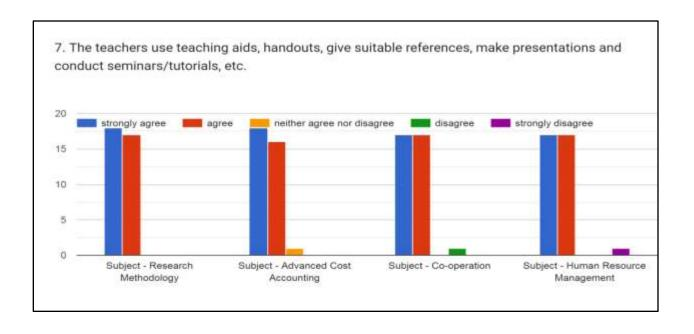


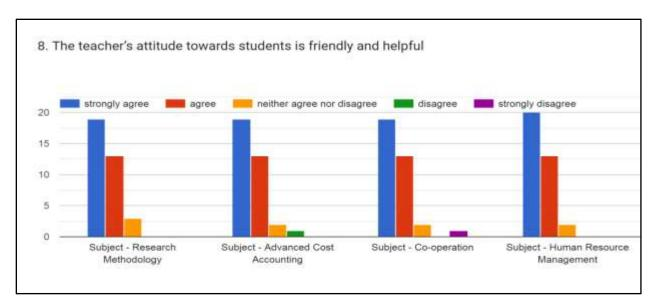


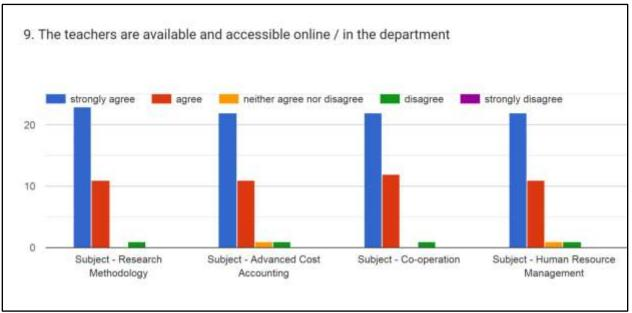


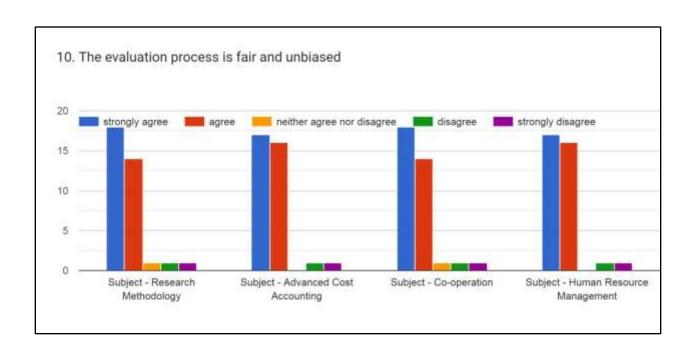












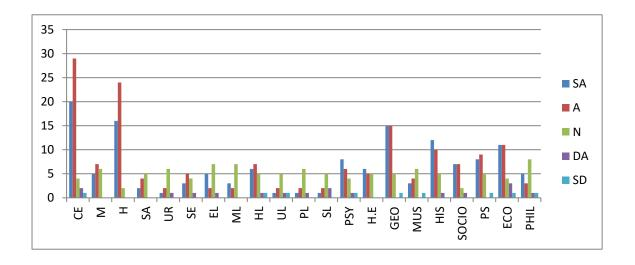
Humanities Feedback Report: 2021-2022

Students Feedback Report 2021-2022

Received 77 responses from students. Students agree that the course content can be covered, is very relevant, and recommended reading material is relevant and adequate.

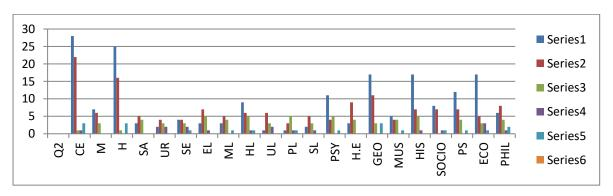
Teachers use all the assessment methods. Students agree that teachers complete entire syllabus, have subject knowledge and communicate clearly and inspire them.

Students agree that teacher are well prepared for class, encourage them to participate in discussions, and use all the new teaching aids while teaching. They are friendly, accessible and have create a fair and unbiased evaluation system.

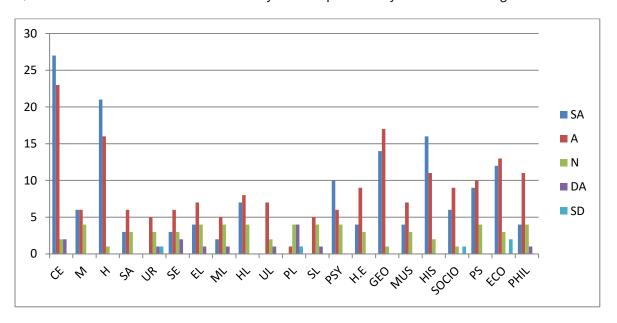


Q1. The teachers complete the entire syllabus in time.

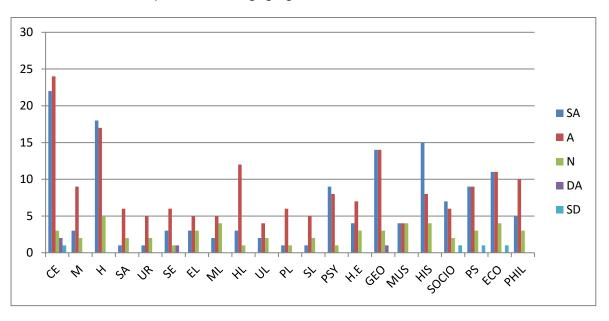
Q2. The teachers have subject knowledge



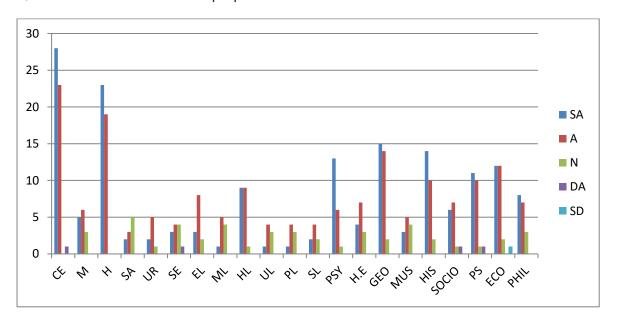
Q3. The teachers communicate clearly and inspire me by his/her teaching



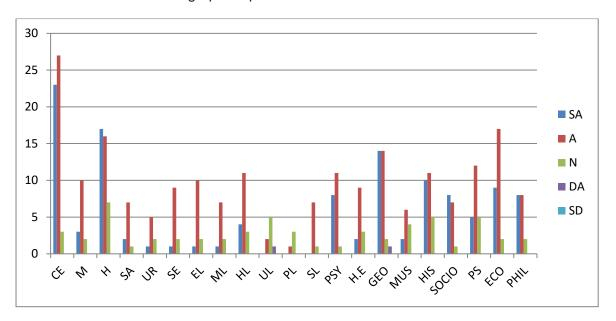
Q4. The teachers are punctual in engaging online class



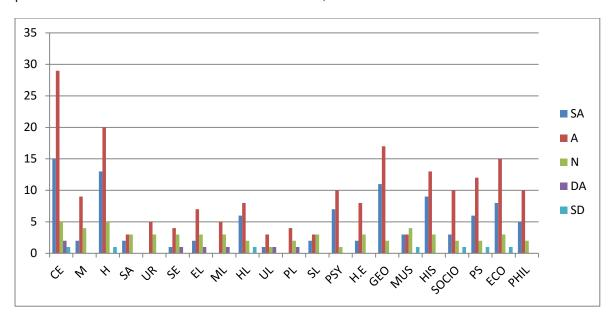
Q5. The teachers comes well prepared for the class



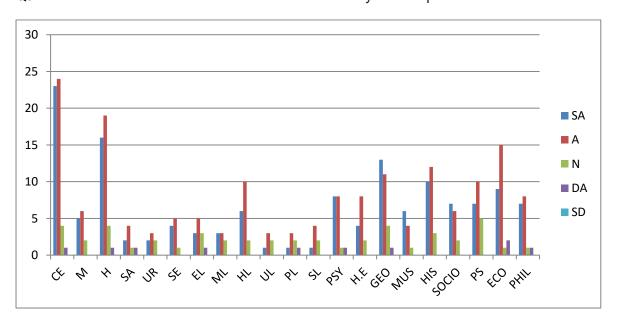
Q6. The teachers encourage participation and discussion in class



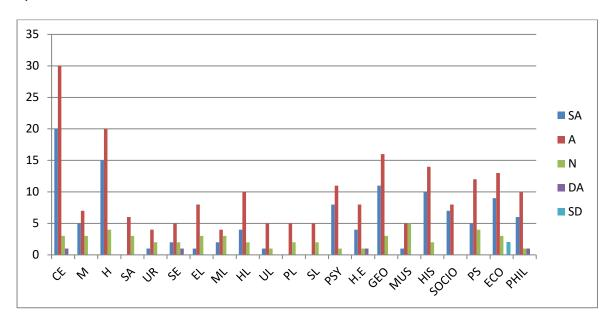
Q7. The teachers uses teaching aids, handouts, gives suitable references, make presentations and conducts seminars/tutorials, etc.



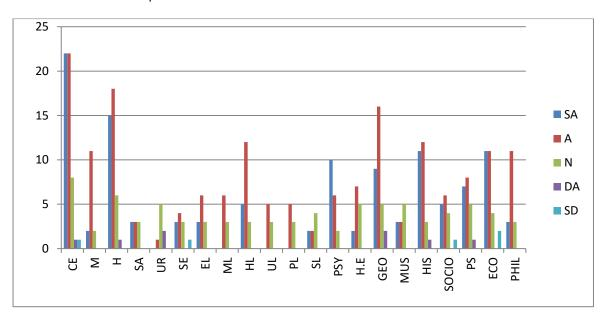
Q8. The teacher's attitude towards students is friendly and helpful



Q9. The teachers are available and accessible online



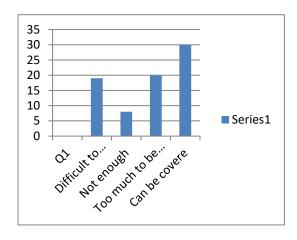
Q10. The evaluation process is fair and unbiased

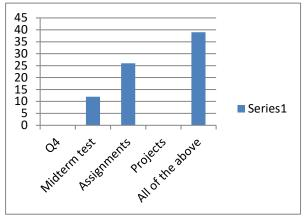


X axis – Subjects

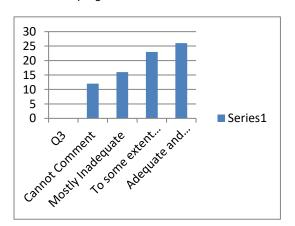
Y axis- Number of students

SA- Strongly Agree, A-Agree, N- Neither agree nor disagree, DA – Disagree, SD – Strongly Disagree

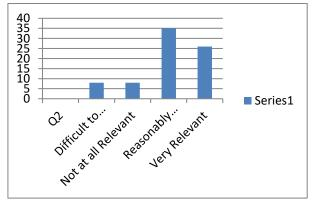




1. Course Content: structure of program

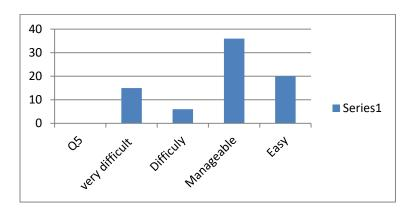


2. Relevance of the course in the overall



3. Recommended reading material was

4. Internal assessment was based on



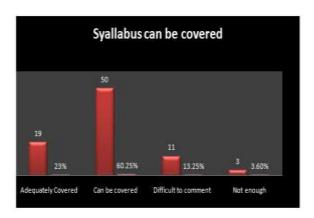
5. How was the course to understand?

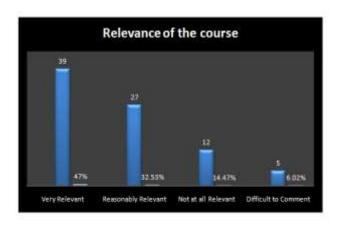
Feedback Report 2021-22

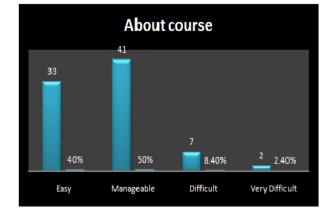
Faculty of Science and Technology

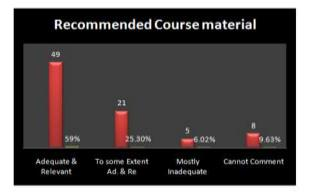
Student Feed Back Report for B.Sc 2021-22

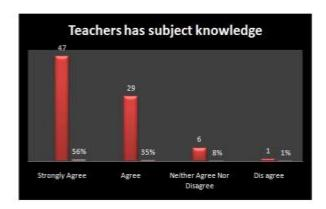
Student feed-back analysis 2021-22 .Total 83 feed-back forms from B.Sc were received for the session. About 60% students were strongly agree that the course was very much relevant and syllabus was also very well covered & college library have sufficient reading material. 82% students suggested by their feedback that the internal assessment should be based on both assignments and midterm test instead of any one. 65% students were strongly agreed that the course was easy and manageable. Feedback from students towards teachers was also on positive side. 55 to 60% students were opined that teachers complete their syllabus in time, had good subject knowledge and come well prepared for the class. 60% and more said that teachers are punctual in the class and inspired students by teaching and clear classroom communications. 65 to 70% students agreed that teacher encourages the participation and discussions topics in the class, shows friendly and helping nature. Maximum students (55%) said teachers are available in the department. Only 45% students showed satisfaction for evaluation and examination system and rest were not satisfied.

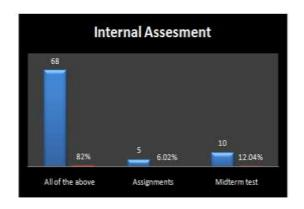


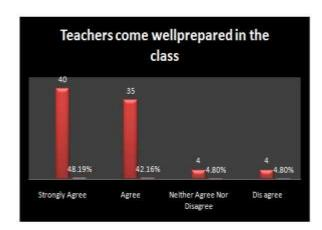


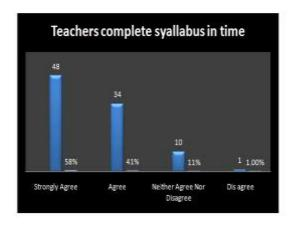




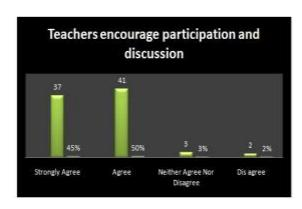


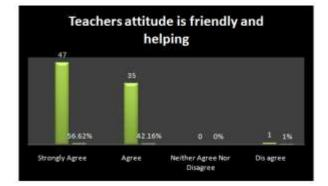


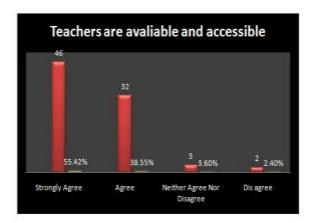


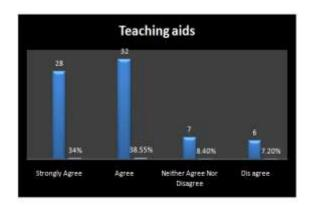


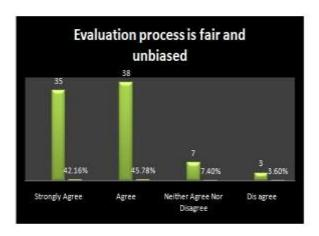


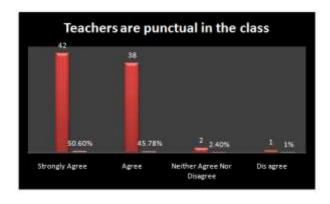












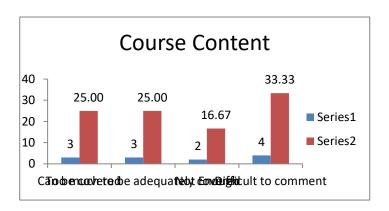
Department of Applied Electronics

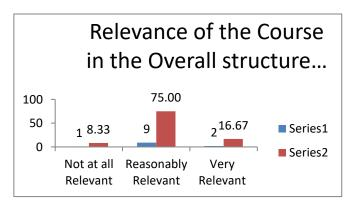
Students Feedback Report 2021-22

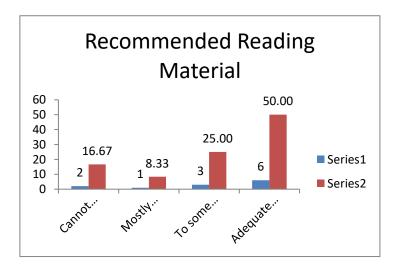
Total 6 feedback forms were received for the session 2021-22.

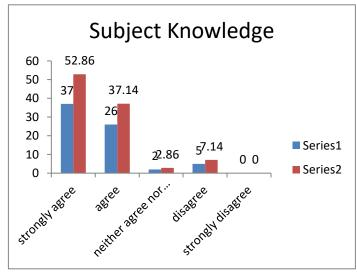
75 % students strongly agreed that the course is reasonably relevant and the recommended reading material was adequate and relevant.

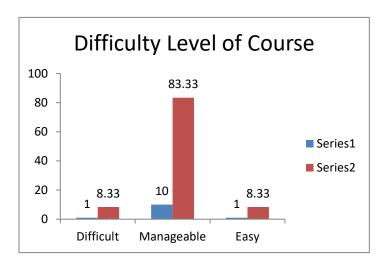
50 % students stated that the internal assessment should be based on midterm tests and assignments both.83.33 % students reported that the course was manageable. 85 - 90% students agreed that the teachers completes the entire syllabus in time, have good subject knowledge ,communicate clearly and inspire by their teaching, they come well prepared for the class, encourage participation and discussion in class and are friendly, helpful, and the evaluation process is fair and unbiased.91- 95 % students stated that teachers are punctual in class, and are available and accessible in the department.

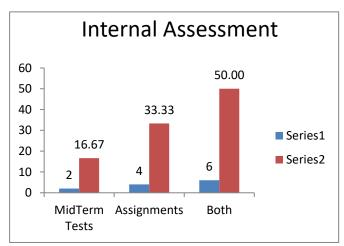


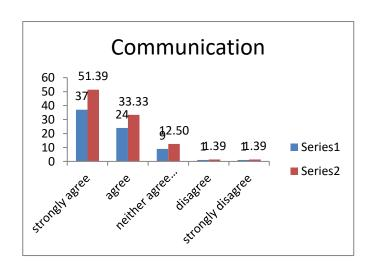


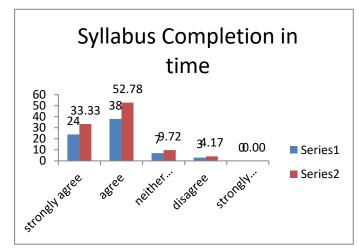


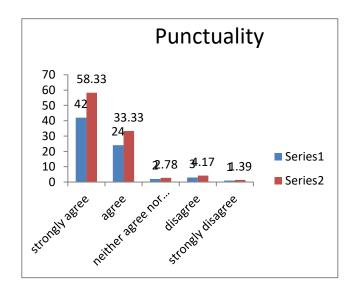


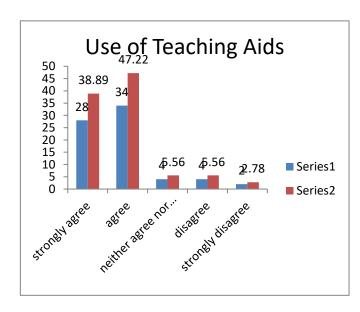


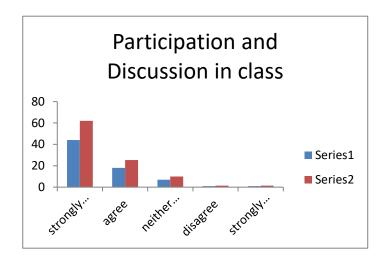


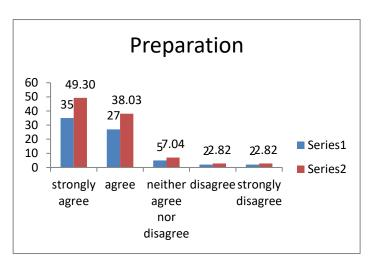


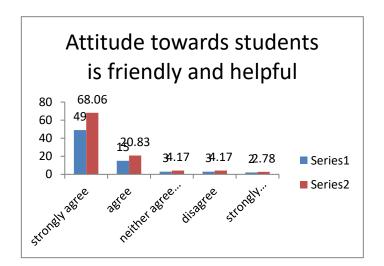


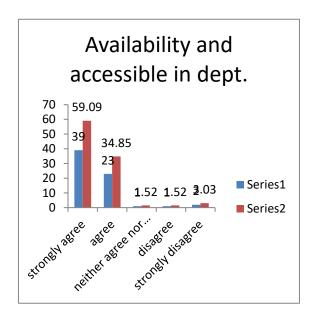


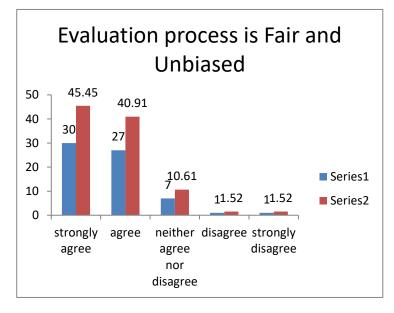












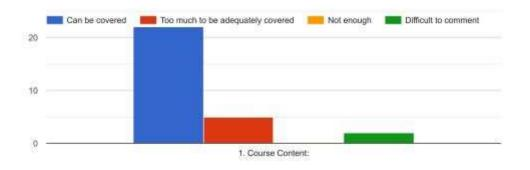
Report of Students' Feedback 2021-22

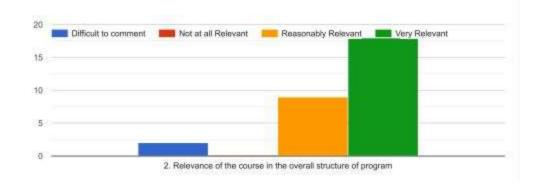
Bachelor of Interior Design

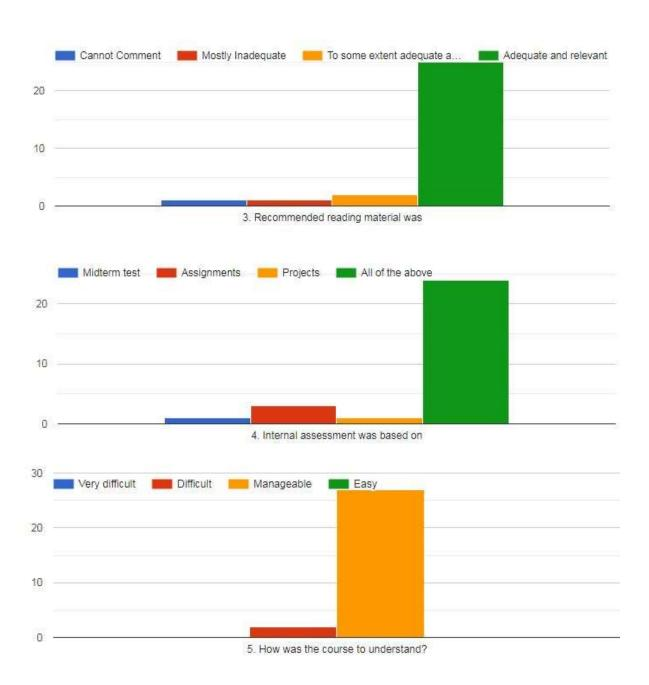
As per 75.86 % of students course content can be covered and 17.24 % of students it is too much to be adequately covered. Course content is relevant as per 93% of students. Recommended reading material is adequate as per 86.20% students. Internal assessment was based on midterm test, assignments and projects as per 82.75% of students. It was based on assignments as per 10% of students. 93.1% of students find the course content manageable.

Syllabus of all subjects is completed in time. Teachers have subject knowledge. Teachers communicate clearly and inspire the students, is the opinion of 100 % students. Subjects of History of Architecture and Digital Application has a score of 97 % in this connection. Teachers are punctual and come prepared for class. They encourage for participation and discussion in the class. Teachers use teaching aids, handouts, give suitable references, make presentations and conduct seminars. Teachers are accessible in the department according to 97 % of students. Fair and unbiased evaluation is done by teachers as per, 94% students in subjects of History of Architecture and Digital application and 97% students in all other subjects.

Analysis of Students Feedback 2021-22

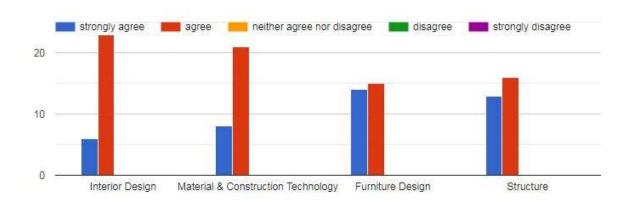


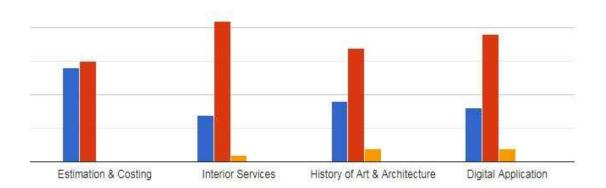




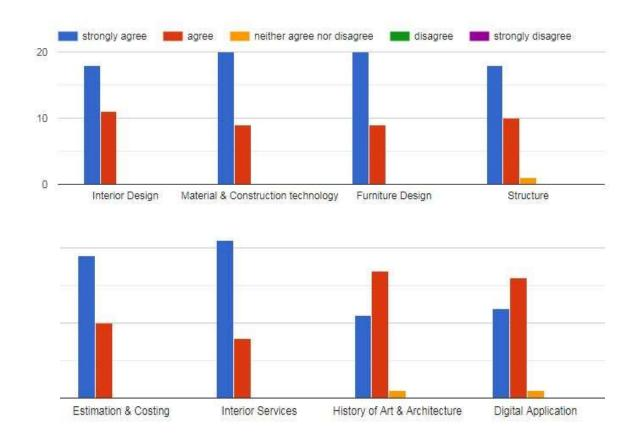
II. Teachers Feedback

1. The teachers complete the entire syllabus in time.

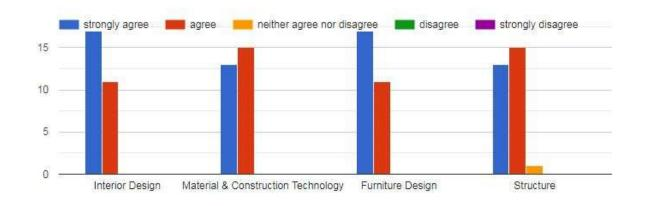


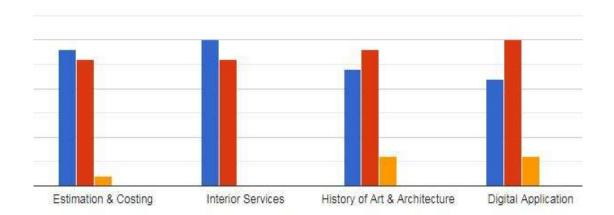


2. The teachers have subject knowledge

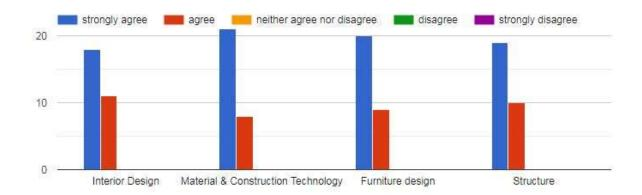


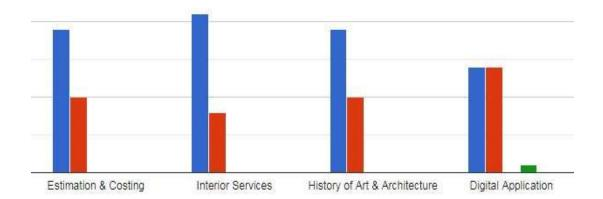
3. The teachers communicate clearly and inspire me by his/her teaching



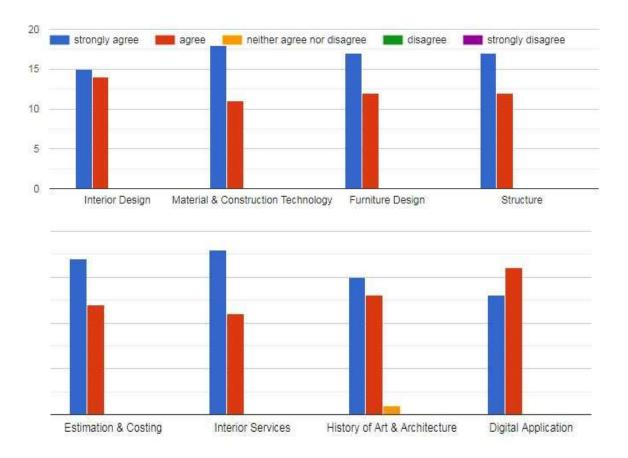


4. The teachers are punctual in the class

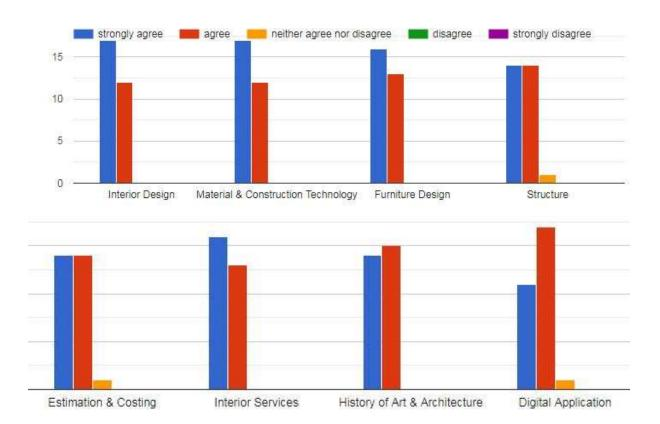




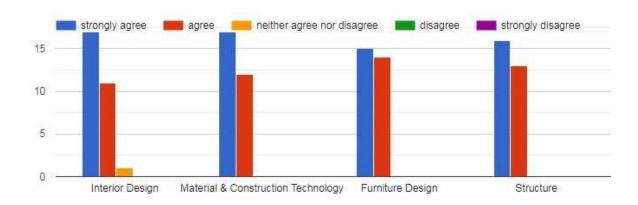
5. The teachers come well prepared for the class

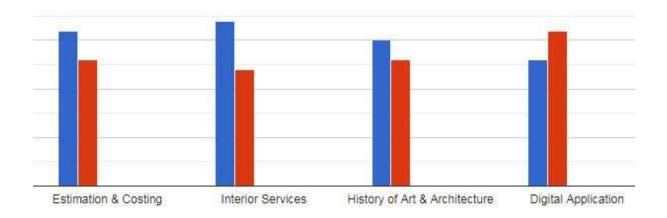


6. The teachers encourage participation and discussion in class

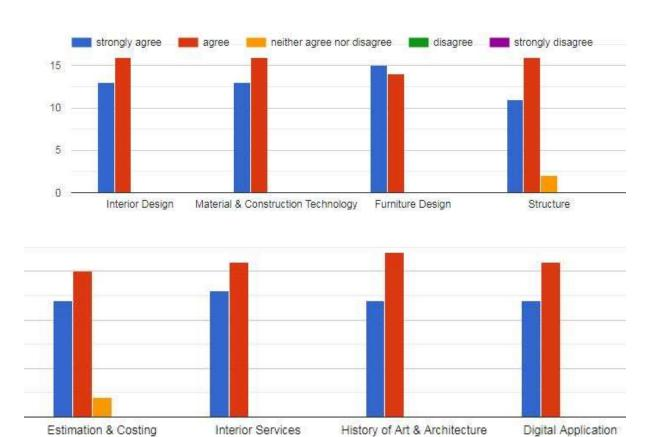


7. The teachers use teaching aids, handouts, gives suitable references, make presentations and conducts seminars/tutorials, etc.

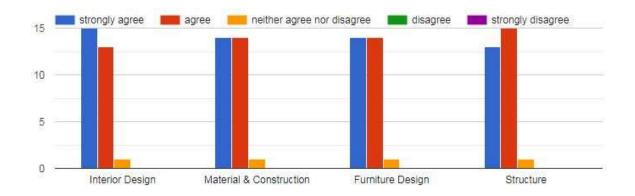


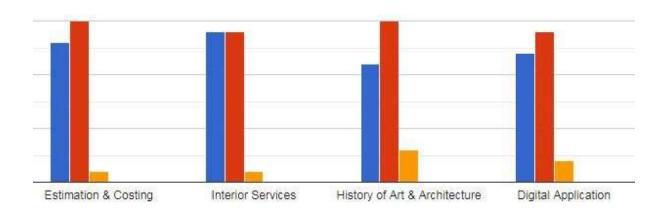


8. The teacher's attitude towards students is friendly and helpful

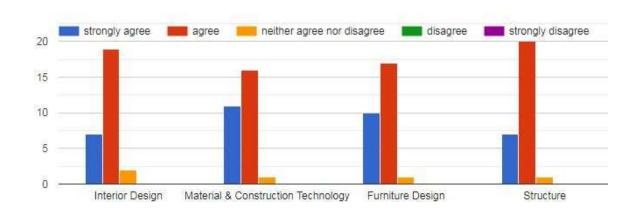


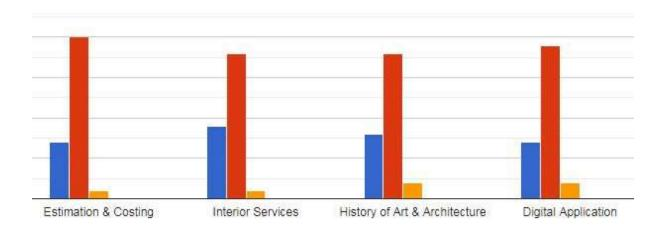
9. The teachers are available and accessible in the department





10. The evaluation process is fair and unbiased

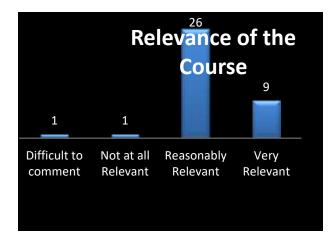


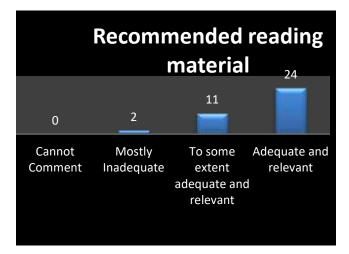



Students Feedback Analysis 2021-2022(Home Science)

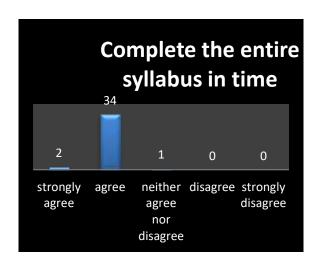
A total of 37 feedback forms were received for the session 2021-22. 70.27 % students were of the opinion that the course was reasonably relevant and 24 % opined the course was very relevant. 65 % students agreed that the recommended reading material was adequate and relevant. With respect to internal assessment 97 % revealed that the internal assessment was based on the midterm test, assignments and projects. 75 % students opined that the course was manageable and 91 % students agreed that the entire syllabus is completed in time. The students gave positive feedback for the teachers. 54 % students agreed that the teachers have subject knowledge, 56 % students agreed that the teachers communicate clearly and inspire them. 55 % students agreed that the teachers are punctual in the class and 52 % opined that teachers come well prepared. 59 percent agreed that the teachers encourage student's participation and discussion in the class. 53 % felt that the teachers use teaching aids and hand outs and give references, while 57 % students agreed that the teacher's attitude towards students is friendly and helpful. 64 % students agreed that the evaluation process is fair and unbiased.

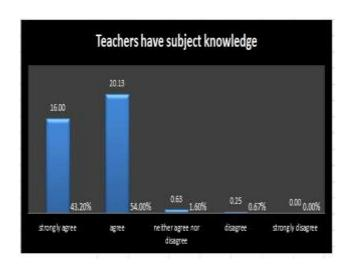


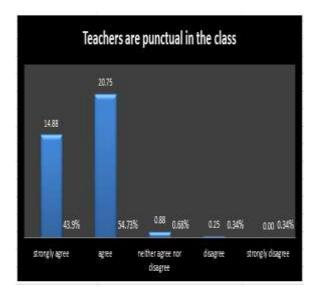


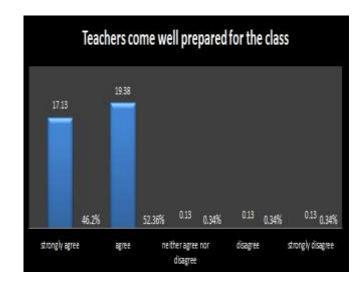


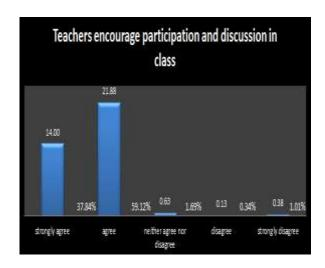


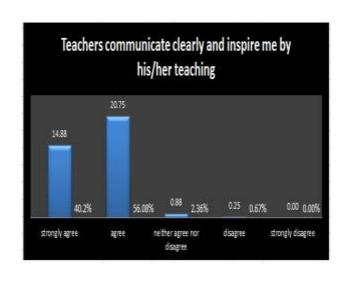


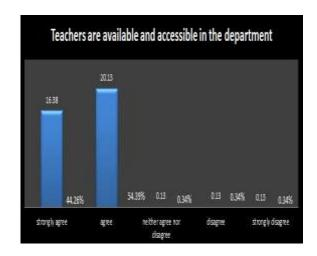


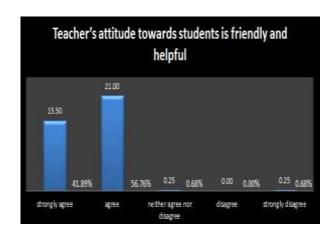


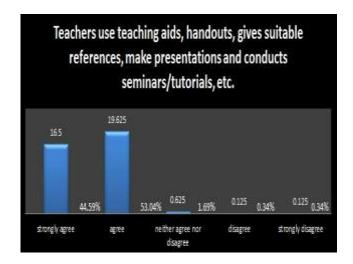


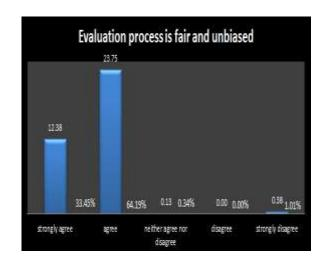










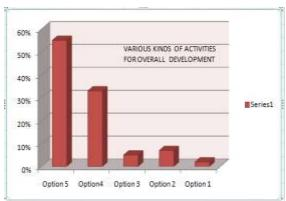


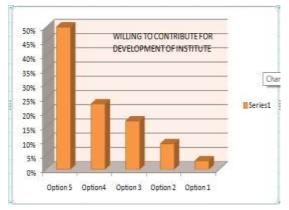
Alumnae Feed-Back Report 2021-22

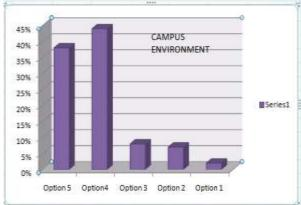
In the faculty of Science and Technology total 606 alumnae feedback forms were received for the session 2021-22. On the basis of analysis 55-60% of the alumnae feel proud to be LAD Alumnae .Overall 65% alumnae rated 5 points for various activities organized like, campus environment, teaching standards and available student amenities in the campus. 50 to 55% alumnae were ready to contribute for the alumnae association welfare. Majority of the alumnae rated 4& 5 points for various activities conducted in the campus, various assessment and examination systems acquired in the institution. 60 to 65% alumnae rated 5 points to the Institution.

Alumnae Feed Back Analysis 2021-22

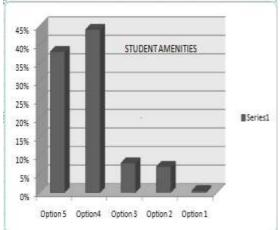


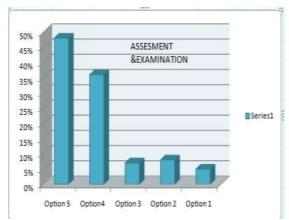


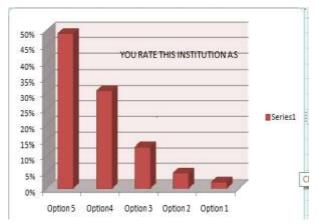












Teachers feed-back Report 2021-22

In the faculty of science and Technology total 30 teachers filled the feedback forms. According to 60 to 65% teachers syllabus was suitable for course, need based & course content is followed by reference material. 80% teachers strongly agree for the sufficient number of prescribed books related to syllabus are available in the college library. 85 to 90% teachers strongly agree that they had freedom to adopt new techniques for teaching as well as for testing and assessment of the students. 55% teachers strongly agree and 25 % agree that teachers get sufficient time to complete all the topics in the syllabus and conduct examination. Few teachers neither agree nor disagree and few teachers left it unanswered. For infrastructural facilities like canteen, Wi-Fi, etc. 60 % teachers were happy, 20% were satisfied and remaining were neither agree nor disagree.

Teachers Feed-Back Analysis 2021-22

